# Asian Fixed Income Scouting opportunities on the Asian credit market

First Sentier *lestors* 

......

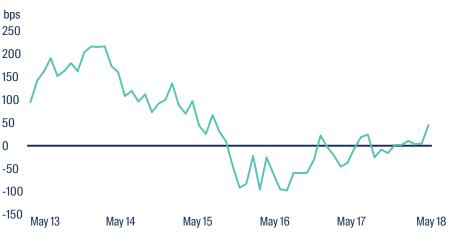
### Asian Fixed Income | June 2018

Global credit markets have been challenged in 2018 and spreads have widened. Asian issuers have not been immune from this volatility. Following another default by a Chinese issuer, we take stock of where markets are currently, what opportunities (if any) are present in the region, and outline how investors can gain exposure to the asset class if desired.

# Asian credit markets – taking stock

Historically, Asian Investment Grade and High Yield credit spreads have traded at a premium relative to US issuers. Towards the end of 2015, however, demand for Asian High Yield exploded, resulting in spread narrowing. In fact, for most of the following two years, Asian High Yield spreads were narrower than High Yield spreads in the US. Brief periods where Asian High Yield spreads widened during this period saw buyers emerge in force, capping any widening. As shown in Figure 1, this demand meant Asian High Yield spreads traded in line with US High Yield spreads at the end of 2017.

#### Figure 1: Asia HY spreads over US HY



Source: BBG and Barclavs Index

Whilst for long periods the fundamentals for Asian High Yield were - and may remain - sound, we believe investors were placing too much emphasis on yield. When considering investment drivers, it is important to consider multiple drivers such as fundamentals and liquidity, as well as yield.

For some time, we have felt that it may be more prudent to pay greater attention to liquidity rather than yield (or even fundamentals) when investing in Asian High Yield credit. A simple, common sense approach has served us well in assessing liquidity. By January 2018, High Yield spreads had narrowed to their tightest levels since 2008 in both Asia and the US and there was little difference in spreads between the two markets. In considering liquidity as a driver, however, we note that the size of the Asian High Yield market is around USD200 billion. By comparison, at around USD2 trillion, the US High Yield market is roughly ten times larger. In short, investors were paying insufficient attention to liquidity. Perhaps investors should have been paying more attention to the relative illiquidity of the Asian market. In 2018, Asian High Yield spreads have widened sharply, from a low of 277bps in mid-January to 469bps at the end of May.

## For professional clients only

----

#### **RISK FACTORS**

This is a financial promotion for The First Sentier Asian Fixed Income Strategy. This information is for professional clients only in the UK and EEA and elsewhere where lawful. Investing involves certain risks includina:

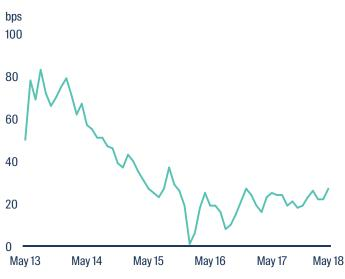
- The value of investments and any income from them may go down as well as up and are not guaranteed. Investors may get back significantly less than the original amount invested
- Credit risk: The issuers of bonds or similar investments may not pay income or repay capital when due.
- Charges to capital risk: The fees and expenses may be charged against the capital property. Deducting expenses from capital reduces the potential for capital growth.
- Single country / specific region risk: Investing in a single country or specific region may be riskier than investing in a number of different countries or regions. Investing in a larger number of countries or regions helps spread risk.
- Below investment grade risk: Below investment grade debt securities are speculative and involve a greater risk of default and price changes than investment grade debt securities due to changes in the issuer's creditworthiness. In periods of general economic difficulty, the market prices may fluctuate and decline significantly.
- Interest rate risk: bond prices have an inverse relationship with interest rates such that when interest rates rise, bonds may fall in value. Rising interest rates may cause the value of your investment to fall
- Emerging market risk: Emerging markets tend to be more sensitive to economic and political conditions than developed markets. Other factors include greater liquidity risk, restrictions on investment or transfer of assets, failed/delayed settlement and difficulties valuing securities.

For a full description of the terms of investment and the risks please see the Prospectus and Key Investor Information Document for each Fund. If you are in any doubt as to the suitability of our funds for your investment needs, please seek investment advice.

It is important to note that using the index spread as a gauge is a blunt measure of performance. We have observed an increased dispersion in the performance of High Yield bonds in the Barclays Bloomberg Asian USD High Yield Index, underpinning the need for quality credit research, active management and the use of non-traditional gauges of risk, such as ESG. Some individual names have performed significantly worse than the broader universe. While we continue to hold some Asian High Yield names in our mixed grade strategies, a focus on quality and liquidity in our credit research process has, on the whole, helped us avoid the underperformers.

In comparison, the Asian Investment Grade sub-sector has remained reasonably resilient and we continue to promote this lower volatility option to investors. Asian Investment Grade spreads narrowed to post-2008 tights in January 2017, but have tracked US Investment Grade spreads wider since, highlighted in Figure 2 below.

### Figure 2: Asia IG spreads over US IG



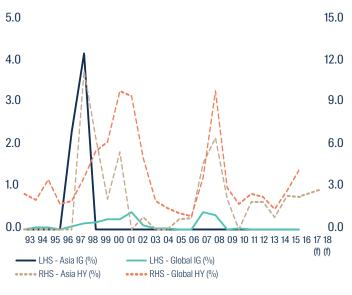
Source: BBG and Barclays Index.

# The drivers of volatility – global versus regionals to

The re-pricing of credit markets globally is not coincidental. Having ended January 2018 in great shape, a barrage of events have weighed on credit markets in spite of the global synchronized growth outlook and favourable credit fundamentals. When markets become expensive (for example in January when credit spreads were tight and when equity markets were hitting highs), they typically look for reasons to correct. Indeed since January there has been no shortage of issues for investors to agonize over. From Trump to North Korea, the prospect of trade wars, rising US rates, the end of QE in Europe, the rise in Libor-OIS, emerging market jitters in Argentina and Turkey and, most recently, political uncertainty in Italy. What next? Given the amount of uncertainty and geopolitical risk in the world, it certainly appears unlikely that markets will calm in the immediate future. Investor behavior has changed in recent months in response to these issues. Abundant liquidity in recent years saw investment into fixed income that was almost price-insensitive. But the world is changing. Liquidity taps that have been held open by central banks for so long are being reduced to a trickle, or even being turned off completely. Investor behaviour is changing in recognition of this.

In 2018, Asian fixed income investors have become far more discerning in their behaviour, compared with the indiscriminate purchasing in recent years. As well as dealing with uncertainty associated with the above events, Asian fixed income markets have seen defaults in China - albeit modest in guantum - on their doorstep. We anticipate further defaults, although see this as a healthy evolution of an efficient market and preferable to Chinese authorities supporting poor quality institutions. There were 20 bond defaults in China in the first five months of 2018, but the onshore default rate remains lower than Chinese banks' non-performing loans and is significantly lower than the global average default rate. If we assume the recent pace of Chinese defaults will continue and use Chinese onshore defaults as a proxy for Asia High Yield more broadly, the outcome and outlook for the local market appears more favourable than the global high yield average.

# Figure 3: Global Corporate Defaults



Source: S&P. \*Default rate. \*\*Asia, excluding Japan

# **Opportunities and options**

Depending on your outlook for global market volatility, it may or may not be time to look more closely at those names that have driven the dispersion in the Asian High Yield Index. Whatever view held, the shift in markets appears likely to be permanent. A disciplined, discerning, research-backed approach will be key in selecting the best companies from the not so good, underlining the importance of active management in this sector.

Investors seeking access to Asian credit essentially have two options available. If they believe the volatility backdrop will continue, a focus on Asian Investment Grade Credit may suit. If they believe the repricing of assets has added value to markets but that volatility will continue, a mixed grade Asian strategy managed by a highly experienced team of professional investors may be preferable.

# Performance

#### Cumulative Performance (% in USD) to 31 May 2018

	1yr	3yrs	5yrs
First Sentier Asian Quality Bond Strategy USD	17.0	8.4	0.4
JP Morgan Asia Credit Investment Grade Index	18.6	8.2	0.1
First Sentier Asian Bond Strategy USD	20.7	13.9	1.9
JPMorgan JACI	25.0	16.0	2.2

#### Annual Performance (% in USD) to 31 May 2018

	12 mths to 31/05/18	12 mths to 31/05/17	12 mths to 31/05/16	12 mths to 31/05/15	12 mths to 31/05/14
First Sentier Asian Quality Bond Strategy USD	0.4	3.9	3.9	4.5	3.2
JP Morgan Asia Credit Investment Grade Index	0.1	3.7	4.2	5.4	4.1
First Sentier Asian Bond Strategy USD	-0.2	4.5	3.8	4.6	3.7
JPMorgan JACI	0.1	4.7	4.5	5.5	4.6

These figures refer to the past. Past performance is not a reliable indicator of future results. For investors based in countries with currencies other than the share class currency, the return may increase or decrease as a result of currency fluctuations.

Performance data is calculated on a net basis by deducting fees (a model fee of 40bps has been applied) from a gross of fee return. The internally calculated gross of fee return excludes all costs (e.g. custody costs), save that it does not exclude costs associated with buying or selling securities within the portfolio. Income is re-invested on a gross of tax basis. Source: Lipper IM / First Sentier Investors (UK) Funds Limited.

For a list of all the available share classes for the First Sentier Asian Quality Bond Fund and First Sentier Asian Bond Fund (including currency hedged options), please visit **www.firstsentierinvestors.com**.

For further institutional enquiries contact institutional enquiries@firstsentier.com For wholesale enquiries contact enquiries@firstsentier.com

#### Important Information

This document has been prepared for informational purposes only and is only intended to provide a summary of the subject matter covered and does not purport to be comprehensive. The views expressed are the views of the writer at the time of issue and may change over time. It does not constitute investment advice and/or a recommendation and should not be used as the basis of any investment decision. This document is not an offer document and does not constitute an offer or invitation or investment recommendation to distribute or purchase securities, shares, units or other interests or to enter into an investment agreement. No person should rely on the content and/or act on the basis of any material contained in this document.

This document is confidential and must not be copied, reproduced, circulated or transmitted, in whole or in part, and in any form or by any means without our prior written consent. The information contained within this document has been obtained from sources that we believe to be reliable and accurate at the time of issue but no representation or warranty, express or implied, is made as to the fairness, accuracy, or completeness of the information. We do not accept any liability whatsoever for any loss arising directly or indirectly from any use of this information.

#### References to "we" or "us" are references to First Sentier Investors.

In the UK, issued by First Sentier Investors (UK) Funds Limited which is authorised and regulated by the Financial Conduct Authority (registration number 143359). Registered office Finsbury Circus House, 15 Finsbury Circus, London, EC2M 7EB number 2294743. Outside the UK, issued by First Sentier Investors International IM Limited which is authorised and regulated in the UK by the Financial Conduct Authority (registered number 122512). Registered office: 23 St. Andrew Square, Edinburgh, EH2 1BB number SCO79063.

Certain funds referred to in this document are identified as sub-funds of First Sentier Investors Global Umbrella Fund plc, an umbrella investment company registered in Ireland ("VCC"). Further information is contained in the Prospectus and Key Investor Information Documents of the VCC which are available free of charge by writing to: Client Services, First Sentier Investors (UK) Funds Limited, Finsbury Circus House, 15 Finsbury Circus, London, EC2M 7EB or by telephoning 0800 587 4141 between 9am and 5pm Monday to Friday or by visiting www.firstsentierinvestors.com. Telephone calls may be recorded. The distribution or purchase of shares in the funds, or entering into an investment agreement with First Sentier Investors may be restricted in certain jurisdictions.

Representative and Paying Agent in Switzerland: The representative and paying agent in Switzerland is BNP Paribas Securities Services, Paris, succursale de Zurich, Selnaustrasse 16, 8002 Zurich, Switzerland. Place where the relevant documentation may be obtained: The prospectus, key investor information documents (KIIDs), the instrument of incorporation as well as the annual and semi-annual reports may be obtained free of charge from the representative in Switzerland.

First Sentier Investors entities referred to in this document are part of First Sentier Investors a member of MUFG, a global financial group. First Sentier Investors includes a number of entities in different jurisdictions. MUFG and its subsidiaries do not guarantee the performance of any investment or entity referred to in this document or the repayment of capital. Any investments referred to are not deposits or other liabilities of MUFG or its subsidiaries, and are subject to investment risk including loss of income and capital invested.

Copyright © (2020) First Sentier Investors

All rights reserved.

MAR000704\_0920\_UK