



Investment objective and strategy

The Fund aims to achieve long term capital appreciation and invests all or substantially all of its assets in the FSSA Asia Opportunities Fund (the "Underlying Sub-Fund"), under the Dublin registered First Sentier Investors Global Umbrella Fund plc. The Underlying Sub-Fund invests primarily (at least 70% of its net asset value) in equity securities or equity-related securities of companies that are listed, or have their registered offices in, or conduct a majority of their economic activity in the Asia region (excluding Australia, New Zealand and Japan).

On 22 September 2020, First State Asia Opportunities Fund was rebranded as FSSA Asia Opportunities Fund.

Fund information

Fund size (S\$m)	22.0
Benchmark	MSCI AC Asia ex Japan Index▲
Number of holdings	42

Available share classes

Share class	Inception date	Nav/per share	ISIN code
Class A (SGD - Acc)	26 Nov 1999	S\$1.4575	SG9999000152

*Inception - 30 Nov : MSCI AC Asia Information Technology Index (Previously known as MSCI AC Asia Free Information Technology

)8 Index

From 1 Dec 08 : MSCI AC Asia ex Japan Index

About FSSA Investment Managers

FSSA Investment Managers is an autonomous investment management team within First Sentier Investors, with dedicated investment professionals based in Hong Kong and Singapore. We are specialists in Asia Pacific and Global Emerging Markets equity strategies, managing assets on behalf of clients globally.

We are bottom-up investors, using fundamental research and analysis to construct high-conviction portfolios. We conduct more than a thousand direct company meetings a year, seeking to identify high quality companies to invest in. We look for founders and management teams that act with integrity and risk awareness; and dominant franchises that have the ability to deliver sustainable and predictable returns over the long term. As responsible, long-term shareholders, we have integrated ESG analysis into our investment process and engage extensively on environmental, labour and governance issues.



Annualised performance in SGD (%) to 31 March 2025 ^

	Since Inception	10yrs	5yrs	3yrs	1yr
Fund (Ex initial charges)	1.7	3.0	6.6	0.5	12.5
Fund (Inc initial charges)	1.5	2.5	5.5	-1.2	6.9
Benchmark	1.2	4.4	6.4	2.0	11.4

Cumulative performance in SGD (%) to 31 March 2025 ^

	Since Inception	5yrs	3yrs	1yr	3mths
Fund (Ex initial charges)	53.4	37.8	1.5	12.5	1.8
Fund (Inc initial charges)	45.8	30.9	-3.6	6.9	-3.3
Benchmark	35.8	36.1	6.1	11.4	0.4

[^]The performance prior to 18 Oct 02 is in relation to the Fund before its conversion to a feeder fund.

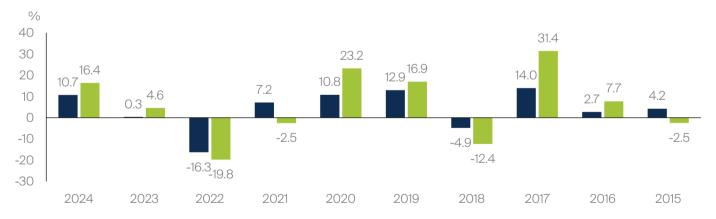
Performance review

Over the past 12 months, key contributors to performance included **Tencent**, amid a rebound in its core gaming business and improved regulatory conditions in China. Meanwhile the company's profitability has improved, driven by the shift in its business mix with newer businesses (such as video account ads and e-commerce) contributing higher gross margins. **Oversea-Chinese Banking Corp (OCBC)** reported better-than-expected earnings growth, driven by non-interest income and increased

activity in wealth management.

On the negative side, **Universal Robina** reported worse-thanexpected profits, driven by weak demand for branded foods and operating losses in the sugar segment. **Unilever Indonesia** also fell amid consumer down-trading and increased competition. Progress on the group's turnaround has been slower than expected, and underlying sales are still decidedly weak.

Calendar year performance (% in SGD) to 31 March 2025



■ Fund return

■ Benchmark return

Source: Lipper and First Sentier Investors, single pricing basis with net income reinvested. Unless otherwise specified, all information contained in this document is as at 31 March 2025. Investment involves risks, past performance is not a guide to future performance.

Past performance is not indicative of future performance. Reference to specific securities (if any) is included for the purpose of illustration only and should not be construed as a recommendation to buy or sell the same. All securities mentioned herein may or may not form part of the holdings of First Sentier Investors' portfolios at a certain point in time, and the holdings may change over time.



Portfolio review

New purchases over the quarter included **Netease**, the second-largest gaming company in China. The company has a portfolio of games with loyal users and a strong pipeline of new games that should support decent growth prospects. With a long track record and impressive returns over the past 20 years, we like the company's strong alignment and mind-set for returning value to shareholders.

We also bought **Kasikornbank**, the second-largest bank in Thailand. After years of poor performance, the Thai banking industry and Kasikornbank are moving towards prioritising profitability over growth. We expect provisions will decline after a decade of clean-up and returns on equity should improve from here.

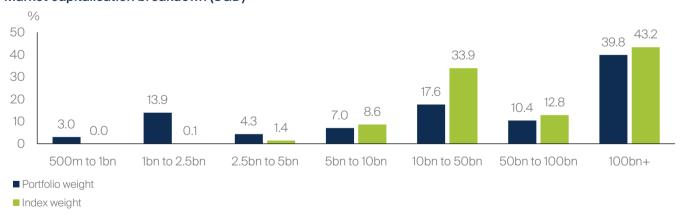
We sold **FILA** and **DBS** to consolidate into more attractive opportunities.

Stock spotlight

Netease Cloud Music is China's second-largest music streaming platform and has around 20% market share by revenue. It was launched in 2013 by online gaming company Netease, which is still a majority shareholder. From our experience investing in Netease, we believe founder William Ding has a good track record of capital allocation and treatment of minority shareholders. China's online music industry is a duopoly. While it is smaller than the leader Tencent Music, Netease Cloud Music has stronger user engagement and growth. It caters to younger users and has a higher share of independent musicians on its platform, accounting for around 40% of total music streams. The users at Netease Cloud Music are more open to discovering new music, and the platform encourages this by focusing on recommendations and social interactions.

The company is still in the early stages of growth, and the focus is currently on growing the subscriber base and gaining market share. We expect competition will remain benign as Tencent Music is focusing on increasing profitability. Recent regulations have clamped down on music content being exclusive, which has helped the distribution platforms by reducing their upstream content cost. In addition, platforms are moving from a fixed cost, minimum guarantee model to revenue sharing with catalogue owners, which should further improve profitability. We see significant scope to increase monetisation over the long term. Global music platform Spotify has twice the ratio of paying users (40% vs 20%) and 4-5x average revenue per user (ARPU) compared to the Chinese platforms. Besides converting more free users into paid subscribers, other paths to monetisation include digital song purchases, live-streaming, advertising and long-form content such as podcasts and audiobooks.

Market capitalisation breakdown (SGD)



Source: First Sentier Investors as at 31 March 2025. Portfolio weights may not add up to 100% as cash holdings are excluded and full coverage of stocks is not always available. This information is calculated by First Sentier Investors. Past performance is not indicative of future performance. Reference to specific securities (if any) is included for the purpose of illustration only and should not be construed as a recommendation to buy or sell the same. All securities mentioned herein may or may not form part of the holdings of First Sentier Investors' portfolios at a certain point in time, and the holdings may change over time.

FSSA Asia Opportunities Quarterly Investment Report



Outlook

News about US reciprocal tariffs have rocked global markets, as President Trump announced sweeping import taxes that were far higher and affected a much broader swathe of countries than expected. The situation is still fluid, but our broad take is that the tariffs are being used primarily as a negotiation tool – an attempt to drive more manufacturing back into the US. If high tariffs do remain in place, it's clearly negative for the global economy.

From a portfolio perspective, even in a more adverse scenario, we remain confident in our holdings' ability to navigate the environment, as they have done in the past. Our companies are characterised by strong competitive advantages – whether in brand strength, distribution, or cost leadership – and have historically managed to preserve margins and profitability across cycles, despite headwinds. Most of our portfolio holdings have strong balance sheets (net-cash) which should allow them to weather a difficult period and invest counter-cyclically to gain market share.

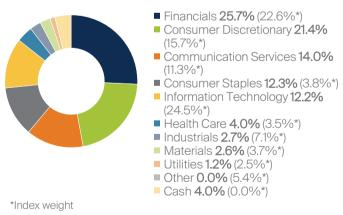
Our long-term investment themes:

- Dominant consumer franchises which have an edge in brand, distribution and innovation.
- High quality financials, supported by a strong deposit franchise or a specific loan niche.
- The rise in healthcare spending, due to increasing incomes and healthy consumer choices.
- Beneficiaries of a smarter, more connected world.
- An ageing population and the growing trend of automation.

Ten largest company holdings as at 31 March 2025

Stock name	Geography	Sector	Portfolio weight (%)
ICICI Bank Limited	India	Financials	8.1
Tencent Holdings Ltd.	China	Communication Services	8.0
China Mengniu Dairy Co., Ltd.	China	Consumer Staples	5.8
HDFC Bank	India	Financials	4.9
Midea Group	China	Consumer Discretionary	4.2
Sony Group Corporation	Japan	Consumer Discretionary	4.0
Oversea-Chinese Banking Corporation	Singapore Financials		3.5
Kasikornbank Public Co. Ltd.	Thailand	Financials	3.5
DPC Dash Limited	China	Consumer Discretionary	3.2
NetEase Cloud Music Inc.	China	Communication Services	3.1

Sector breakdown



Geographic breakdown



*Index weight

Source: First Sentier Investors as at 31 March 2025. Sector and Country classifications provided by FactSet and First Sentier Investors. The Fund may hold multiple equity securities in the same company, which have been combined to provide the Fund's total position in that company. Index weights, if any, typically include only the main domestic-listed security. The above Fund weightings may or may not include reference to multiple securities. Allocation percentage is rounded to the nearest one decimal place and the total allocation percentage may not add up to 100%

percentage may not add up to 100%.
Past performance is not indicative of future performance. Reference to specific securities (if any) is included for the purpose of illustration only and should not be construed as a recommendation to buy or sell the same. All securities mentioned herein may or may not form part of the holdings of First Sentier Investors' portfolios at a certain point in time, and the holdings may change over time.



Top 5 contributors to absolute performance

3 months to 31 March 2025

Stock name	Geography	Sector	Value added (bps*)
Tencent Holdings Ltd.	China	Communication Services	168
China Mengniu Dairy Co., Ltd.	China	Consumer Staples	134
NetEase Cloud Music Inc.	China	Communication Services	117
DPC Dash Limited	China	Consumer Discretionary	97
ICICI Bank Limited	India	Financials	63

12 months to 31 March 2025

Stock name	Geography	Sector	Value added (bps*)
Tencent Holdings Ltd.	China	Communication Services	370
Mahindra & Mahindra Ltd.	India	Consumer Discretionary	273
Taiwan Semiconductor Manufacturing Co., Ltd.	Taiwan	Information Technology	152
Oversea-Chinese Banking Corporation Limited	Singapore	Financials	152
NetEase Cloud Music Inc.	China	Communication Services	124

Bottom 5 contributors to absolute performance

3 months to 31 March 2025

Stock name	Geography	Sector	Value added (bps*)
Taiwan Semiconductor Manufacturing Co., Ltd.	Taiwan	Information Technology	-62
Infosys Limited	India	Information Technology	-33
FPT Corp.	Vietnam	Information Technology	-27
Philippine Seven Corporation	Philippines	Consumer Staples	-27
PT Selamat Sempurna Tbk	Indonesia	Consumer Discretionary	-26

12 months to 31 March 2025

Stock name	Geography	Sector	Value added (bps*)
China Resources Beer (Holdings) Co. Ltd.	China	Consumer Staples	<i>-</i> 75
Universal Robina Corp.	Philippines	Consumer Staples	-54
PT Unilever Indonesia Tbk	Indonesia	Consumer Staples	-47
CSL	Australia	Health Care	-43
FPT Corp.	Vietnam	Information Technology	-29

Stock contributions show the impact of the individual stock's performance to the total fund performance. These stock contributions show the top 5 and bottom 5 contributors to the fund and are not representative of the performance of the fund as a whole. Past performance is not indicative of future performance. Reference to specific securities (if any) is included for the purpose of illustration only and should not be construed as a recommendation to buy or sell the same. All securities mentioned herein may or may not form part of the holdings of First Sentier Investors' portfolios at a certain point in time, and the holdings may change over time. This stock information does not constitute any offer or inducement to enter into investment activity.

Contributions are calculated at the investee company level before the deduction of any fees incurred at fund level (e.g. the management fee and other fund expenses) but after deduction of transactional costs. Stocks held/listed in non-index countries have economic activity > 50% from developing economies.

* A basis point is a unit of measure used in finance to describe the percentage change in value or rate of a financial instrument. One basis point is equivalent to 0.01% (1/100th of a percent) or 0.0001 in decimal form.

Data source: This information is calculated by First Sentier Investors.

FSSA Asia Opportunities Quarterly Investment Report



Important information

This document is prepared by First Sentier Investors (Singapore) ("FSI") (Co. Reg No. 196900420D.) whose views and opinions expressed or implied in the document are subject to change without notice. FSI accepts no liability whatsoever for any loss, whether direct or indirect, arising from any use of or reliance on this document. This document is published for general information and general circulation only and does not have any regard to the specific investment objectives, financial situation and particular needs of any specific person who may receive this document. Investors may wish to seek advice from a financial adviser and should read the Prospectus, available from First Sentier Investors (Singapore) or any of our Distributors before deciding to subscribe for the Fund. In the event that the investor chooses not to seek advice from a financial adviser, he should consider carefully whether the Fund in question is suitable for him. Past performance of the Fund or the Manager, and any economic and market trends or forecast, are not indicative of the future or likely performance of the Fund or the Manager. The value of units in the Fund, and any income accruing to the units from the Fund, may fall as well as rise. Investors should note that their investment is exposed to fluctuations in exchange rates if the base currency of the Fund and/or underlying investment is different from the currency of your investment. Units are not available to US persons. Applications for units of the Fund must be made on the application forms accompanying the prospectus. Investments in unit trusts are not obligations of, deposits in, or guaranteed or insured by First Sentier Investors (Singapore), and are subject to risks, including the possible loss of the principal amount invested.

Reference to specific securities (if any) is included for the purpose of illustration only and should not be construed as a recommendation to buy or sell the same. In the event of discrepancies between the marketing materials and the Prospectus, the Prospectus shall prevail. In Singapore, this document is issued by First Sentier Investors (Singapore) whose company registration number is 196900420D. This advertisement or publication has not been reviewed by the Monetary Authority of Singapore.

First Sentier Investors (registration number 53236800B) and FSSA Investment Managers (registration number 53314080C) are business divisions of First Sentier Investors (Singapore). The FSSA Investment Managers logo is a trademark of the MUFG (as defined below) or an affiliate thereof.

First Sentier Investors (Singapore) is part of the investment management business of First Sentier Investors, which is ultimately owned by Mitsubishi UFJ Financial Group, Inc. ("MUFG"), a global financial group. First Sentier Investors includes a number of entities in different jurisdictions. To the extent permitted by law, MUFG and its subsidiaries are not responsible for any statement or information contained in this document. Neither MUFG nor any of its subsidiaries guarantee the performance of any investment or entity referred to in this document or the repayment of capital. Any investments referred to are not deposits or other liabilities of MUFG or its subsidiaries, and are subject to investment risk, including loss of income and capital invested.