



投

First Sentier Asian Bridge Fund

Monthly Fund Factsheet 31 May 2025

- -The Fund is a balanced portfolio of equity and fixed income debt securities issued by Asia ex-Japan (including New Zealand and Australia) governments and corporates.
 -The Fund invests mainly in Asian markets including China, is more susceptible to adverse events in Asian markets and volatile than more diversified portfolios. Investments via Stock Connects are subject to trading and quota limitation risks. The Fund may also expose to RMB currency and conversion risk. The Fund invests in emerging markets which may have increased risks than developed markets including currency risk/control, political and economic uncertainties, high degree of volatility, liquidity, settlement and custody risk. Equity securities have greater price volatility than debt securities. Investing in small /mid-capitalisation securities may have lower liquidity and their prices are more volatile to adverse economic developments.
- The Fund invests in debts or fixed income securities and may have credit, interest rate, currency, sovereign debt, downgrading and credit rating risks, negatively affecting its value. The Fund may use FDIs for hedging and efficient portfolio management purposes and may subject to additional liquidity, valuation, counterparty and over the counter transaction risks. The Fund may expose to China market risk including repatriation risk, uncertainties to PRC taxation policies and risks associated with Bond Connect, QFI, the Stock Connects, indirectly via equity linked or participation notes and collective investment schemes in relation to China A Shares. The Fund may also expose to RMB currency and conversion risk
- -The Fund may at its discretion pay dividend out of capital. This amounts to a return or withdrawal of your original investment or from any capital gains attributable to that, and may result in immediate decrease of NAV
- It is possible that a part or entire value of your investment could be lost. You should not base your investment decision solely on this document. Please read the offering document including risk factors for details.

Investment objective & strategy

The Fund aims to provide investors with medium term capital stability, a regular income stream and the potential for capital growth over the medium to long term through investing primarily in a balanced portfolio consisting of equity securities or equity-related investments and fixed income debt securities issued by governments, supra-national entities, corporate or other issuers in the Asian (including Australia and New Zealand but excluding Japan) debt and securities markets.

Fund information

Total fund size	US\$157.8mn
Dealing	Daily
Minimum initial investment	US\$1,000
Minimum subsequent investment	US\$500
Management fee	1.25% p.a.
Initial charge	5.0%

Cumulative performance in USD (%)

	3mths	YTD	1yr	3yrs	5yrs	Since inception
The Fund*	3.0	3.3	10.0	6.7	9.4	243.3
Benchmark▲	3.4	5.4	10.6	16.8	26.5	353.2

Calendar year performance in USD (%)

	2024	2023	2022	2021	2020
The Fund*	6.9	-1.8	-15.0	-2.9	14.2
Benchmark▲	8.2	7.6	-13.9	-2.4	14.8

Source: Lipper, Nav-Nav (USD total return)

Top 5 equity holdings (%)

Stock name	Sector	0/0
Tencent Holdings Ltd	(Comms Services)	5.1
Taiwan Semiconductor (TSMC)	(Info. Tech.)	3.8
HDFC Bank	(Financials)	3.4
ICICI Bank Limited	(Financials)	3.0
Oversea-Chinese Banking Corporation	(Financials)	2.3

Top 5 issuers (%)

Issuer name	0/0
Perusahaan Listrik Negara	2.9
First Pacific Company Ltd	1.4
AIA Group Ltd	1.4
Overseas Chinese Bk Corp	1.3
China CITIC Financial Asset Management Co Ltd	1.1

Available share classes

Share class⁺		Nav/per E share	Distribution fr equency [‡]	ISIN code
USD - M Dist	25 Sep 2003	US\$12.67	Monthly	HK0000012440
Class I (HKD - M Dist)	16 Dec 2019	HK\$83.27	Monthly	HK0000554565
Class I (CNH - M Dist)	08 Jan 2020	¥85.69	Monthly	HK0000554573

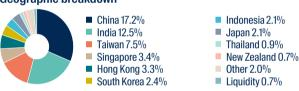
[‡] Dividends are not guaranteed and may be paid out of capital.

Credit rating breakdown*


Credit rating#	0/0		0/0		0/0
BBB	42.3	А	20.3	BB	17.8
CCC or Below	4.0	В	2.6	AA	2.1
AAA	1.4	Not Rated	1.7	Liquidity	7.8

Equity allocation (54.9%)

Geographic breakdown




Sector breakdown



Fixed income allocation (45.1%)

Geographic breakdown



- * The Fund is a dividend distributing fund, the performance quoted are calculated based on USD total return (with dividend reinvested). \land From 1 September 2004, the Fund's benchmark changed to Customised 50% MSCI AC Asia Pacific ex Japan/50% JPM Asia Credit Indices from Customised 50% FTSE Asia Pacific ex Japan/50% JP Morgan Asia Credit Index and rebased to, and commences at, this date. As of 9 March 2021, the name of benchmark of First Sentier Asian Bridge Fund has been amended to 50% MSCI AC Asia Pacific ex Japan/50% J.P. Morgan JACI Indices (previously 50% MSCI AC Asia Pacific ex Japan/50% JPM Asia Credit Indices). This is not a benchmark change and the update is to more accurately reflect the benchmark's name. * M Dist represents share class with monthly distribution of dividends. From 1 November 2017, frequency of dividends changed to monthly declarations and payments.
- Allocation percentage is rounded to the nearest one decimal place and the total allocation percentage may not add up to 100%
- Refers to fixed income investments of the Fund. Where available, the credit rating assigned by one of the three major external rating agencies (S&P, Moody's or Fitch) will be used. An internal rating assigned by First Sentier Investors will be used where the security is not externally rated.

Unless otherwise specified, all information contained in this document is as at 31 May 2025. Investment involves risks, past performance is not a guide to future performance. Refer to the offering documents of the respective funds for details, including risk factors. The information contained within this document has been obtained from sources that First Sentier Investors believe to be reliable and accurate at the time of issue but no representation or warranty, expressed or implied, is made as to the fairness, accuracy or completeness of the information. To the extent permitted by law, neither First Sentier Investors, nor any of its associates, nor any director, officer or employee accepts any liability whatsoever for any loss arising directly or indirectly from any use of this. It does not constitute investment advice and should not be used as the basis of any investment decision, nor should it be treated as a recommendation for any investment. The information in this document may not be edited and/or reproduced in whole or in part without the prior consent of First Sentier Investors. This document is issued by First Sentier Investors (Hong Kong) Limited and has not been reviewed by the Securities and Futures Commission in Hong Kong. First Sentier Investors is a business name of First Sentier Investors (Hong Kong) Limited. The Securities and Futures Commission has not reviewed the contents of www.firstsentierinvestors.com. First Sentier Investors (Hong Kong) Limited is part of the investment management business of First Sentier Investors, which is ultimately owned by Mitsubishi UFJ Financial Group, Inc. ("MUFG"), a global financial group. First Sentier Investors includes a number of entities in different jurisdictions. To the extent permitted by law, MUFG and its subsidiaries are not responsible for any statement or information contained in this document. Neither MUFG nor any of its subsidiaries guarantee the performance of any investment or entity referred to in this document or the repayment of capital. Any investments referred to are not deposits or other liabilities of MUFG or its subsidiaries, and are subject to investment risk, including loss of income and capital invested